

NEW YORK CITY CAMPAIGN FINANCE BOARD

### DATA SUMMARY NYC CAMPAIGN FINANCE PROGRAM

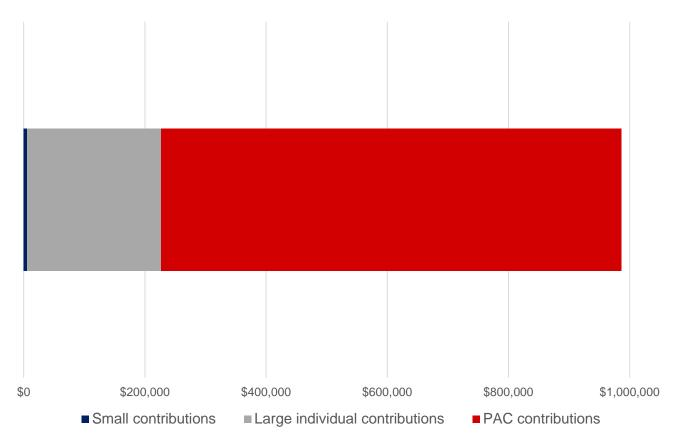
2017 Elections



- 0.6% from small contributions (\$200 or less)
  - 77% from PACs



# Member, US House of Representatives 2016 Election



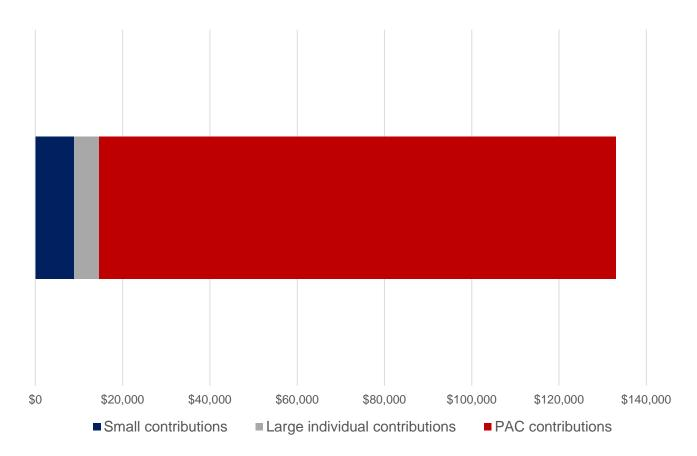
Source: OpenSecrets.org



- **7%** from small contributions (\$200 or less)
  - 89% from PACs and LLCs



## Member, NY State Senate 2016 Election



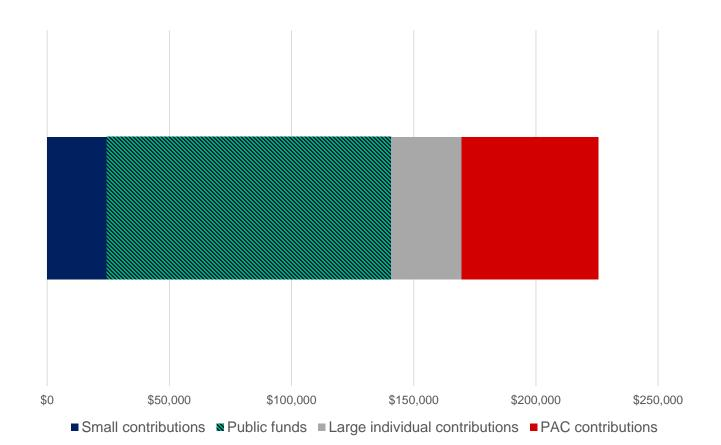
Source: FollowTheMoney.org



- 62% from small contributions (\$200 or less) + public funds
  - 25% from PACs



# Member, New York City Council 2017 Election

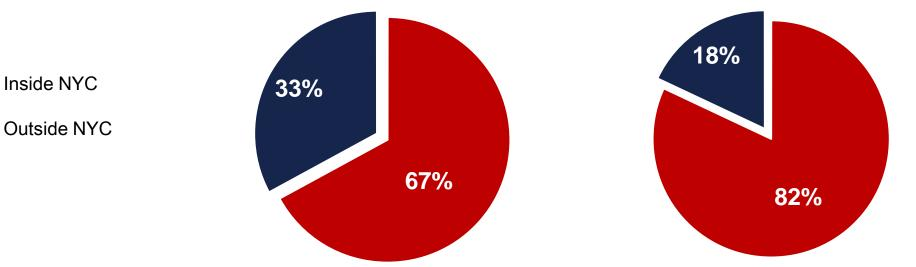




#### **Percentage of Total Contributions (\$) from NYC Residents** *Participating Candidates, 2017*

Citywide Candidates

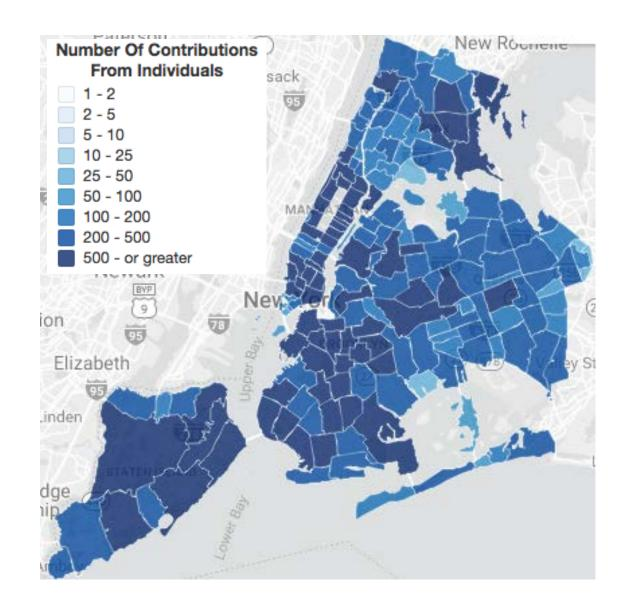
**City Council Candidates** 



#### 

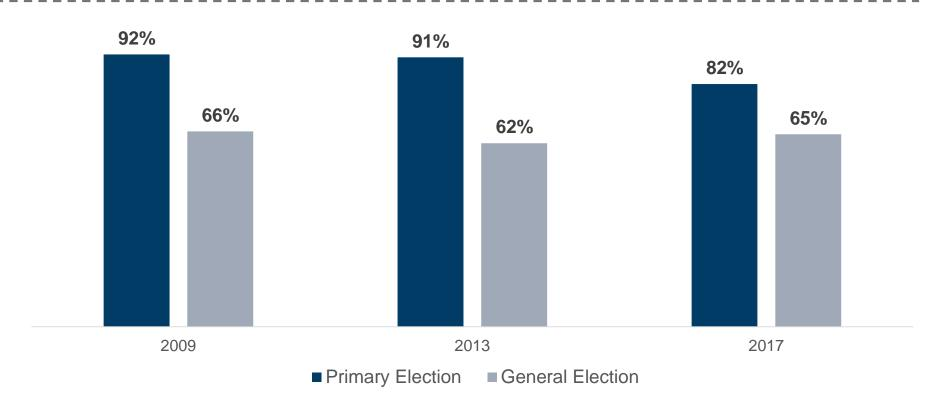
### Number of Individual Contributions by Zip Code

Participating Candidates, 2017 Elections





#### Participation by Election Cycle All Offices, 2009–2017





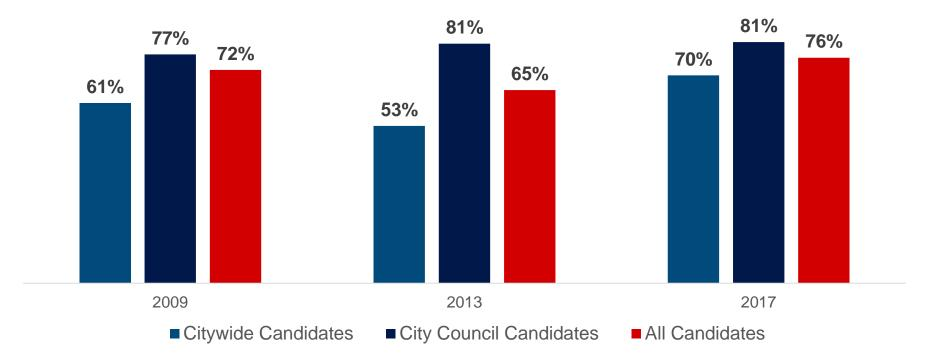
#### Payments by Election Cycle All Offices, 2009–2017

	Total*	Primary	General
2017	\$17,694,046	\$9,414,274	\$8,279,772
	104 candidates	80 candidates	57 candidates
2013	\$38,358,706	\$31,508,640	\$6,107,734
	149 candidates	124 candidates	67 candidates
2009	\$27,961,945	\$20,443,837	\$6,116,472
	140 candidates	116 candidates	60 candidates

\* Totals include payments for runoff elections



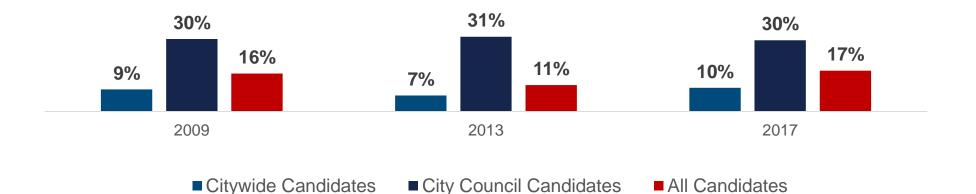
#### Percentage of Contributors (#) Giving \$175 or Less Participating Candidates, 2009-2017





### Contributions of \$175 or Less as a Percentage of Total Net Individual Contributions (\$)

Participating Candidates, 2009–2017





39%

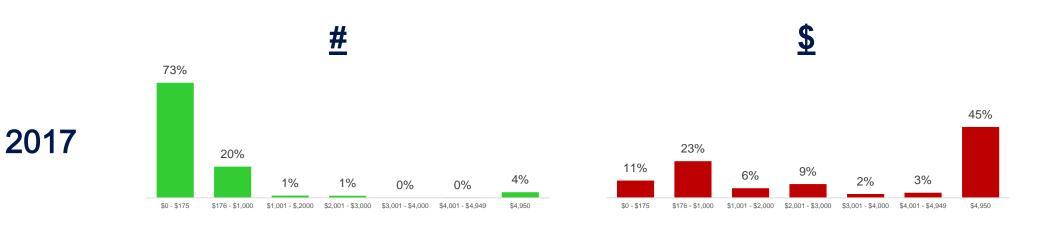
\$4,950

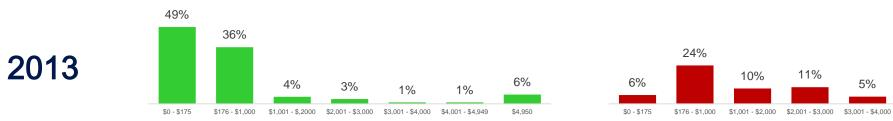
6%

\$4,001 - \$4,949

#### **Distribution of Individual Contributions**

Participating Mayoral Candidates

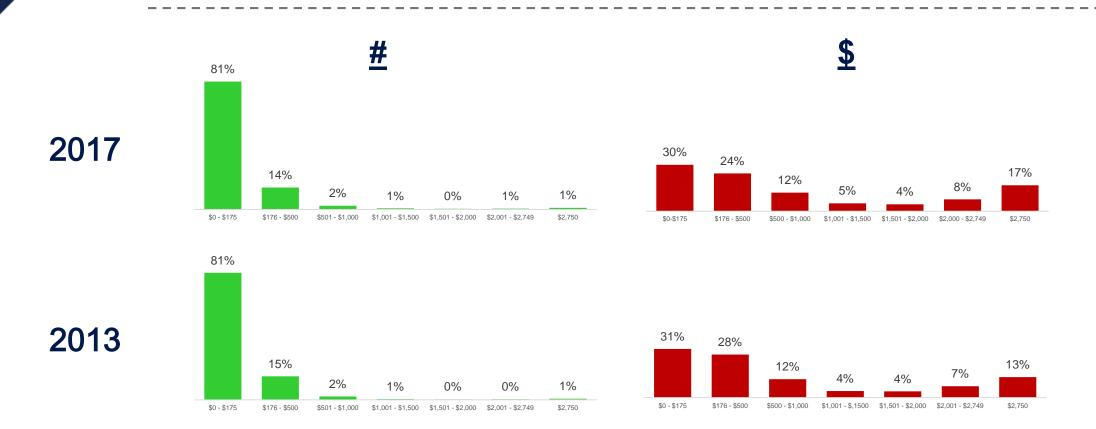






#### **Distribution of Individual Contributions**

Participating City Council Candidates





### **Public Funds as a Proportion of Total Funds**

#### Participating Candidates, 2017

Public Funds

**Citywide Candidates City Council Candidates** 37% **Private Funds** 48% **52%** 63%